



European Union European Regional Development Fund

Communication

Andreia Mendes

Junior Project Manager

SERN

02 & 03 July, 2018 | Kick off Meeting in Porto





SERN TEAM

The purpose of the SERN is to reinforce the links between regional authorities, development agencies, universities and associations who build and scale up the startup ecosystems at regional level in Europe, promoting a culture of startup friendly regions



Emma Fau, Adviser



Eva Bourdon, Project Assistant



COMMUNICATION TOOLKIT



Harmonised branding

Interreg Europe uses a common programme visual identity.

Communication toolkit

- Project logo
- Poster
- Powerpoint template
- Website
- Project-specific branding guidelines





PROJECT LOGO





Interreg Europe Project Branding

EU Emblem + ERDF references





European Union European Regional Development Fund

[3] Interreg Europe brand

Download brand guidelines:

http://www.interregeurope.eu/about-us/logo/



POSTER

7





Innova-FI seeks to improve the design and implementation of financial instruments for innovation as a delivery mode of Structural Funds

www.interregeurope.eu/innova-fi

An interregional cooperation project for improving SMEs competitiveness policies.

National Innovation Agency (PT) Startup Europe Regions Network (SERN) (BE) Business and Cultural Development Centre (EL) IVACE, Valencia Institute for Business Competitiveness (ES) Friuli Innovazione - Research and Technology Transfer Centre (IT) Investment and Business Guarantees Ltd. (LT) Regional Development Agency in Bietsko-Biala (PL) Government Office for Development and Europsan Cohesion Policy (SI)

nd Business Guarantees Ltd. (LT) ment Agency In Bielsko-Blaal (PL) nd European Cohesion Policy (Si)

European Union European Regional Development Fund

SME competitivenes A3 poster describing project, in 'location readily visible to the public

It is not acceptable to substitute the poster with a roll-up banner or digital screen.

Poster requirements will be checked by FLC

Compulsory information



WEBSITE

9



Project Website

- Interreg Europe designs, develops and hosts all project websites;
- Their use is mandatory for each project.
- They are an integral part of the already existing 'mother' website: www.interregeurope.eu.
- There is a close link between the project websites and the Interreg Europe website. For example, news and events published on the project websites will appear as well on the Interreg Europe homepage level, thereby multiplying their reach.



Key Features

What are the sources of content/data?

R: Automatic link between website and the iOLF & content created upon log-in

What is the format?

R: Individual websites, based on the same layout

Does the joint secretariat monitors the activity on the project website? Yes!!!!

https://www.interregeurope.eu/innova-fi/



Google Analytics report

How does it work:

- User visits your website
- When the user navigates on a specific page, the tracking code on the page sends a message to Google Analytics
- Google Analytics automatically captures and stores the user's information on its database
- Communication manager will receive a monthly report;



Sessions (landing page level)		Audience behaviour: New vs Returning	
286 % of Total: 1.47% (19,519)	~~~~~	New Visitor Returning Visitor	
Users 321 % of Total: 2.70% (11,874)		39.2%	
Users by Country		60.8%	
Country	Users 152		
I Italy	49		
C Spain	49 30		
	13		
Belgium			
Romania	11	Pageviews	
Netherlands	10	899	
Greece Greece	8	% of Total: 1.28% (70,157)	
🔛 United Kingdom	5		
Germany	4	Avg. Session Duration	
🚘 Slovenia	4	00:02:56 Avg for View: 00:03:25 (14.23%)	

Session: a session is the period time a user is actively engaged with a website **Users**: users that have had at least one session within the selected date range. Includes both new and returning users

Pageview: total number of pages viewed. Repeated views of a single page are counted.

Avg. Session Duration: average length of a session



Default Channel Grouping	Sessions
Direct	128
Organic Search	118
Referral	25
Social	15

Sessions Drilldown

Top Channels

Landing Page		Sessions
I fan i'n d	Ę	224
/states/news/news-article/80/regional-dissemination-event-distuit/	R	11
// contacts/	Ð	7
/rotani/news/news-article/128/promoting-the-gipsilosofic and packed	ag _{(P}	7
/retraile/news/	ł	5
/anima/news/news-article/143/2nd-field-visit-framm/	ą	5
/setsor >/news/news-article/144/promoting-setsors/	Ę	5
/anticot/news/news-article/80/regional-dissemination-cuant-italy/	R	5
/returns/events/	B	4
/mtma/events/event/166/	R	4

Most visited pages (page views)		
Page		Pageviews
Instracol	æ	329
/rotane/events/	æ	90
/retrace/news/news-article/80/regional-dissemination-event-	P	82
/retrace/news/news-article/128/promoting-the-	9 _{(J}	78
/timesong/news/	æ	74
/communication/	P	39
/output/contacts/	æ	38
/news/news-article/143/2nd-field-	R	21
deutanon/news/news-article/142/communication-and-finance-seminar/	æ	20
hews/news-article/144/promoting	æ	19

Bounces and Pageviews by Page Title		
Page Title	Bounces	Pageviews
Interreg Europe	151	330
REGIONAL DISSEMINATION EVENT	9	89
2nd Field Visit -	5	21
Contacts Interreg Europe	3	38
PROMOTING CONTRACTOR CONTRACTOR CONTRACTOR	3	19

Top channels: acquisition details -how did the users find your website?

Sessions drilldown (previously: "Sessions by landing page"): further details on sessions per page

🖉 🗙

Bounce: A bounce is a visit in which the person left your site from the entrance page without interacting with the page. Together with "pageviews" can give you an accurate feeling on how relevant is a page content for the user



Website: To Do List

Projects have to:

- Edit project summary and description of policy instruments (homepage level)
- Publish news about the project's implementation and achievements
- Publish information about main project events (no later than two weeks before the event)
- Publish pictures, videos, documents/ publications about the project's work
- Publish digital project outputs
- Manage the social media section
- Keep records of their media appearances



Project partner's website

All project partners have to follow the requirements laid down in the EU Regulation and publish information about the project on their institutional website

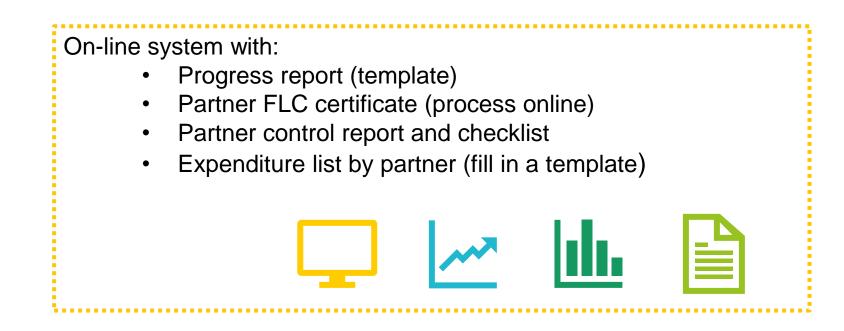
Short description of project, incl. aims & results, financial support, on beneficiary's website e.g. Link to your project website!

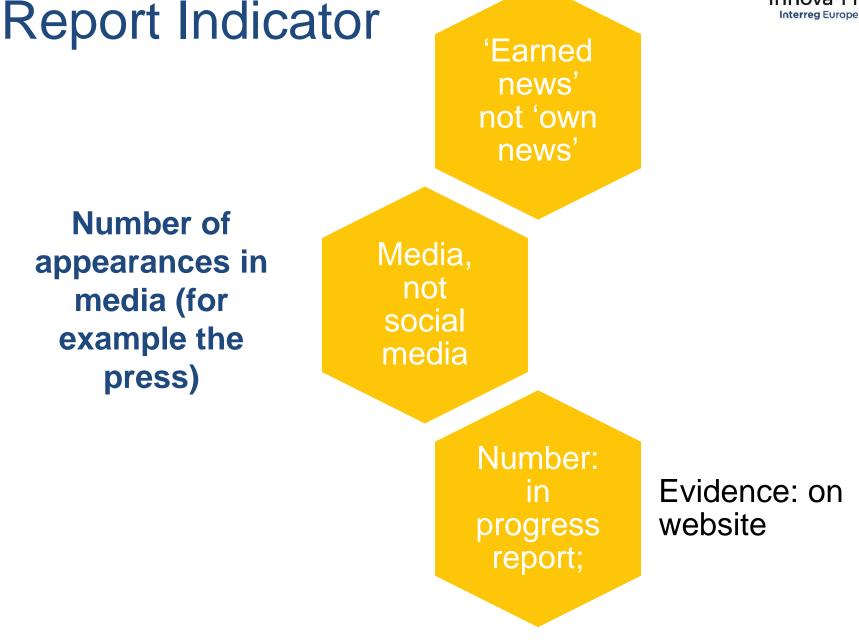


Communication: How to report

Progress reporting

- Required communication indicators
- Intra-project communication monitoring
- Storytelling









Report Indicator

Average number of sessions at the project pages per reporting period

- Measured by Google Analytics
- Monthly report cumulated, six-monthly figure reported



Other metrics

Evaluation of communication strategy requires further metrics:

- Number and nature of participants at events
- Number of newsletter subscribers
- % of satisfied participants at events
- % of stakeholders aware of project activities
- Session duration on website
- Number of likes, shares, mentions on social media



Sum up

Checklist of publicity requirements		
Logo set used	Required	
All partner institutions inform about the project on their website	Required	
All partners institutions websites linked to Interreg Europe / project website	Recommended	
All partner institutions place A3 project poster at a readily visible place at their premises	Required	
ERDF support mentioned on all documents used for the public or the participants in the projects operations/activities	Required	
Project website updated	Required	
Disclaimer present in project publication	Required	


Checklist; Interreg Europe



SOCIAL MEDIA ACCOUNTS



Social media accounts to be created and embed in the website









TEMPLATES



Templates

PowerPoint Template;

Forms for reporting dissemination for all attendees;

Stakeholders Pool List;

Dropbox Domain: Partners need to choose the email that is going to be linked to this account







Practical exercise (15 min)

What should be published?	Where should we publish?	Who is responsible?	When should it be published by the partners?





Hashtags Team

#innova-FI 0 #interregeurope, #erwc 4 O 0 0 O \cap



HOMEWORK



29



Stakeholders List

Stakeholders List

- Complete the Stakeholders Map (dropbox)
- At least, 20 stakeholders per partner
- Same that will be invited to your LSG

Website Revision

- Logos
- Policy Instruments
- Contact Info
- Request to be part of the project

Create a Media Database (template dropbox)

News – Translation





European Union European Regional Development Fund

Thank you!

Questions welcome



Project media